HRV PRODUCT SHEET: VS1200 CMh for Installation Above Drop Ceilings

VENTACITYSYSTEMS

Making Buildings Healthy - Efficient - Smarter

Ultra-Efficient & Intelligent Heat Recovery Ventilators (HRV) Ventacity's VS Line of HRVs are dedicated outside air systems (DOAS), offering:

A part of the **HVAC²** Next Generation Building[™]

Exceptional energy performance thanks to its aluminum counterflow heat exchanging core

Significant cost of operation savings

Quiet operation with fans that use electronically commutated motors (ECM) and backward curving fan blades

Our ventilation equipment connects seamlessly to our building controls and cloud-based user interface to take HVAC systems to the next level of energy efficiency and control. We call this new system HVAC².

>VS1200 CMh

Ventacity's VS-CM Series helps building owners and HVAC contractors working on multi-level building projects reduce heating and cooling installation and operating costs while improving energy efficiency, health and comfort. Unlike other ventilation products, the Ventacity VS-CM Series operates at much higher energy efficiency (up to 90.6%) which saves much more energy and significantly lowers operating costs. With

improved energy efficiency, building owners and occupants can afford to operate ventilation continuously, which improves air quality, and occupant health and comfort. When connected to the optional SBC100 Smarter Building Controller, the VS-CM Series ventilators are able to be monitored and controlled from anywhere via any Internet connected device, making them the easiest ventilation products to manage and operate.

> SPECIFICATIONS

Flow Rate	300 - 1200 cfm / 510 - 2040 m³/h
Max External Static Pressure	2" W.C. / 498 Pa
Ventilation Type	Heat Recovery Ventilator (HRV)
Heat Exchanger	Counterflow Aluminum Static Plate
Fan Type	Backward Curved, Centrifugal, EC
Exchanger Efficiency (AHRI 1060) Max	Sensible – 90.6%
Outdoor Temp. Conditions	-22° to 104° F
Ambient Temp. Conditions	41° to 104° F
Max Return Air Humidity	90%
Insulation & Thermal Conductivity	2" Foam @ 0.042 W/mK 0.024 BTU/(hr ft °F)
Nominal Duct Connection	24" x 12" / Diameter 16"
Operation Modes	CAV, DCV, VAV, BMS, Economizer
Certifications	TUV SUD: (UL 1812, CSA 22.2 No. 113) Pending Passive House: Pending FCC: Pending

> MECHANICAL			
Weight	529 lbs		
Shipping Weight	678 lbs		
Dimensions	67.3" L x 18.5" H x 78.7" W		
Shipping Dimensions	75" L x 25" H x 91" W		
OA Filter Dimensions	29.5" L x 15.5" W x 3.75" D Filter Class: MERV13		
RA Filter Dimensions	29.5" L x 15.5" W x 3.75" D Filter Class: MERV9		

> ELECTR	ICAL			
*Preheater	Inactive	Inactive	Active	Active
Voltage	240 VAC	208 VAC	240 VAC	208 VAC
Phase	1Φ	1Φ	1Φ	1Φ
Power Supply	1 kW	1kW	7.9 kW	6.2 kW
FLA – Max	4.3 A	4.9 A	33.1 A	29.8 A
MCA	4.7 A	5.4 A	40.7 A	36.7 A
MOP	10 A	10 A	40 A	35 A
De-Ice Preheater	-	-	6.9 kW	5.2 kW
Preheater Temp Rise	-	-	10.3° C	7.7° C
Max Power per Fan	503 W (0.67 hp)			

*Preheater recommended for below-freezing outdoor temperatures.

> OPTIONAL ACCESSORIES**

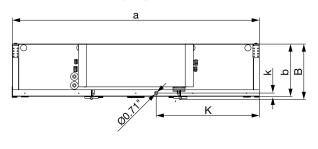
- External Outside Air & Exhaust Air Damper Modules
- External DX or WCO Postheater Modules
- Internally Mounted or Room Mounted CO₂ Sensor

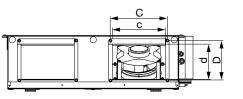
**All optional accessories are field installed.

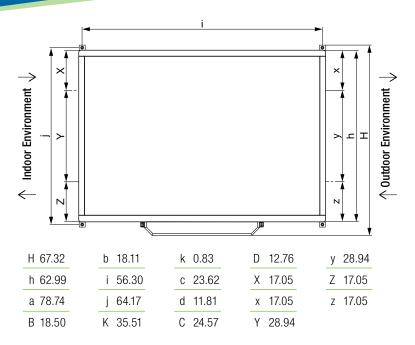
- External Condensate Pump
- External Condensate Ball Siphon
- SBC100 Smarter Building Controller

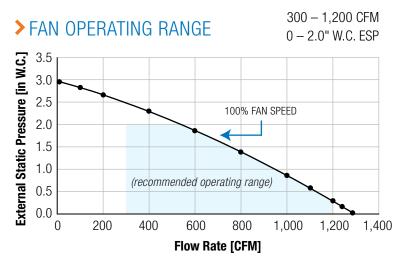
VS1200 CMh » HRV PRODUCT SHEET

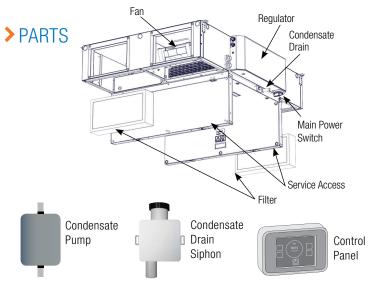
> DIMENSIONS (IN.)

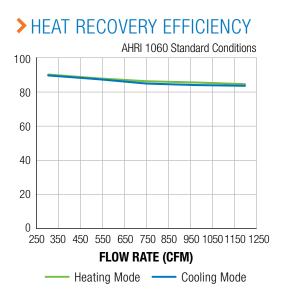












FAN VOLUME

Ext. Static Pressure (in. W.C.)	0.28	0.86	1.40	1.88	2.31
Maximum Flow (CFM)	1,200	1,000	800	600	400
System Power (Watts)	801	692	598	613	591

> FAN POWER*

Airflow (CFM)	1,200	1,000	800	600	400
CFM/WATT (2 Fans)	1.7	2.2	2.8	3.5	4.2
System Power (Watts)	710	474	305	190	116

*At 1/8" water column

VENTACITYSYSTEMS Making Buildings Healthy - Efficient - Smarter

2828 SW Corbett Ave, Suite 119 Portland, OR 97201 1-888-VENTIL8 (888-836-8458) ventacity.com